

Model OT-L-DSL-N Ethernet Extender Product User Manual





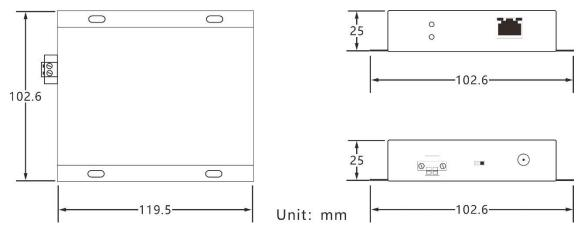
OT-L-DSL-N Ethernet Extender is a network signal extension device, which is designed based on the latest VDSL2 technology. It offers a fast data transmission speed over existing copper telephone lines without the need of rewiring. The device features built-in support for ITU-T G.993.5 Vectoring technology, enabling it to work with vectoring-enabled DSLAMs to eliminate crosstalk interference and enhance the maximum line bandwidth over existing copper infrastructure.

Note: The IP address of OT-L-DSL-N is 192.168.11.1. Please avoid this address to avoid IP conflicts.

Features

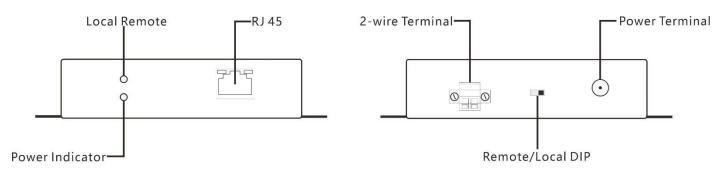
- ☆Max transmission distance can reach 3,000m
- ☆Max transmission rate can reach: Up 80Mbps/Down 80Mbps
- ☆Plug and play, transparent transmission, network rate adaptive

Dimension



Note: Dimension error value ±1 mm

Interface Description





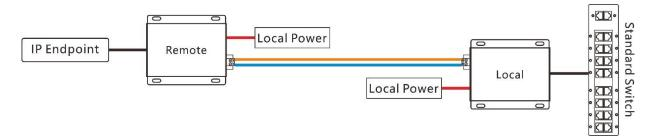
Technical Parameter

Categories	Description	
Voltage Range	12~24VDC	
Power Consumption	≤3.5W/PC	
Standard	IEEE802.3/IEEE802.3u/IEEE802.3ab standard ITU-T G993.2 VDSL2 standard	
Transmission Rate	Up Link 80Mbps Down Link 80Mbps	
Physical Interface	1 x RJ-45 10/100/1000Mbps auto-negotiation 1 x 2P Terminal 1 x DIP Switch 1 x DC Power Input Terminal	
Cable Connections	RJ-45 (Ethernet): Category 3~6 UTP 2P (Line): 2 core copper wire	
LED Indication	1 x Power LED 1 x Link/Active indicator for Ethernet port 1 x Link/Active indicator for Line port 1 x Local/Remote Mode indicator LED	
VDSL2 Line Code	Discrete multitone (DMT) modulation	
VDSL2 Transmission Mode	Packet Transfer Mode (PTM)	
Lightning Protection	4KV 10/700us, Common Mode Lightning: Level4	
	1KV 10/700us, Differential Mode Lightning: Level1	
	Executive Standard: IEC61000-4-5	
Electrostatic Protection	1b Contact Discharge Level 2	
	1b Air Discharge Level 2	
	Executive Standard: IEC61000-4-2	
Dimensions (L×W × H)	119.5 × 102.6 × 25mm	
Material	Aluminum	
Net Weight	190g/PC	
Working Temperature	-40°C∼60°C	
Humidity	<95% (Non-condensation)	

sales@ourten.com 2 www.ourten.com



Installation Diagram



Bandwidth & Distance Table

Ethernet Extender supports high speed network data signal transmission. Transmission rate will differ in line with different cables. With the cable length increasing, the transmission rate will decrease accordingly. Please refer to the following testing data.

Distance (m)	Bandwidth (Mbps)	
	Up	Down
300	77	77
600	60.5	58
900	46	42
1200	31	27
1500	20	17
1800	12	14
2100	10	10
2400	9	7
2700	7.5	5.6
3000	6	4
Cable: AWG24		

Note:

The actual data speed performance can vary by the environmental conditions and the cable qualities.



Shaoxing Ourten Electronics Co., Ltd.

#1 Liando U Valley, No. 1999 Wuxing West Road, Shangyu, Zhejiang, China

Tel: +86-21-5888 9980 (+86-575-8213 7256); Fax: +86-575-8212 7256

Email: sales@ourten.com

www.ourten.com

Thank you for choosing Ourten!